



Carbon Steel Models: FX30PU-CAK (PTFE/UHMW) FX35PU-CAK (PTFE/UHMW)

Stainless Steel Models: FX35PU-SAK (PTFE/UHMW) FX35PU-SAH (PTFE/UHMW)

SPECIFICATIONS

	FX30	FX35
Theoretical Output @ 60 cycles/min:	3.0 gpm [11.4 l/m]	3.5 gpm [13.2 l/m]
Displacement per cycle:	6.4 oz [190 CC]	7.4 oz [220 CC]
Maximum fluid pressure:	7250 psi	[500 bar]
Maximum operating temperature:	160° F	[71° C]
Stroke length:	5 in [12	27 mm]
Inlet size:	1 1/4" NPT (f) [Hex] or 1	1/2" NPT (m) [Knock-off]
Outlet size:	3/4" N	IPT (f)
Weight:	44.7 lbs	[20.3 kg]
Wetted parts (Carbon Steel models):	Nickel plated Carbon Steel, Stainless Steel,	-
Wetted parts (Stainless Steel models):	Stainless Steel, Ceramic co UHM	



In this part sheet, the words **WARNING**, **CAUTION** and **NOTE** are used to emphasize important safety information as follows:

A WARNING

Hazards or unsafe practices which could result in severe personal injury, death or substantial property damage.

A CAUTION

Hazards or unsafe practices which could result in minor personal injury, product or property damage.

NOTE

Important installation, operation or maintenance information.

A WARNING

Read the following warnings before using this equipment.



READ THE MANUAL

Before operating finishing equipment, read and understand all safety, operation and maintenance information provided in the operation manual.



WEAR SAFETY GLASSES

Failure to wear safety glasses with side shields could result in serious eye injury or blindness.



DE-ENERGIZE, DEPRESSURIZE, DISCONNECT AND LOCK OUT ALL POWER SOURCES DURING MAINTENANCE

Failure to De-energize, disconnect and lock out all power supplies before performing equipment maintenance could cause serious injury or death.



OPERATOR TRAINING

All personnel must be trained before operating finishing equipment.



EOUIPMENT MISUSE HAZARD

Equipment misuse can cause the equipment to rupture, malfunction, or start unexpectedly and result in serious injury.



KEEP EQUIPMENT GUARDS IN PLACE

Do not operate the equipment if the safety devices have been removed.



PROJECTILE HAZARD

You may be injured by venting liquids or gases that are released under pressure, or flying debris.



PINCH POINT HAZARD

Moving parts can crush and cut. Pinch points are basically any areas where there are moving parts.



AUTOMATIC EQUIPMENT

Automatic equipment may start suddenly without warning.



INSPECT THE EQUIPMENT DAILY

Inspect the equipment for worn or broken parts on a daily basis. Do not operate the equipment if you are uncertain about its condition.



NEVER MODIFY THE EQUIPMENT

Do not modify the equipment unless the manufacturer provides written approval.



KNOW WHERE AND HOW TO SHUT OFF THE EQUIPMENT IN CASE OF AN EMERGENCY



PRESSURE RELIEF PROCEDURE

Always follow the pressure relief procedure in the equipment instruction manual.



NOISE HAZARD

You may be injured by loud noise. Hearing protection may be required when using this equipment.



HIGH PRESSURE CONSIDERATION

High pressure can cause serious injury. Relieve all pressure before servicing. Spray from the spray gun, hose leaks, or ruptured components can inject fluid into your body and cause extremely serious injury.



STATIC CHARGE

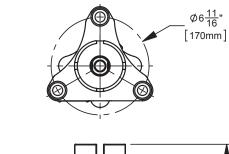
Fluid may develop a static charge that must be dissipated through proper grounding of the equipment, objects to be sprayed and all other electrically conductive objects in the dispensing area. Improper grounding or sparks can cause a hazardous condition and result in fire, explosion or electric shock and other serious injury.

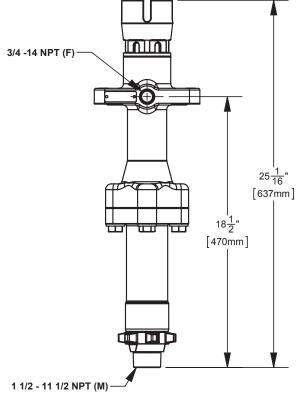


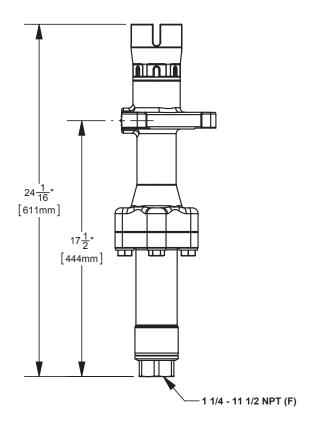
PROP 65 WARNING

WARNING: This product contains chemicals known to the State of California to cause cancer and birth defects or other reproductive harm.

IT IS THE RESPONSIBILITY OF THE EMPLOYER TO PROVIDE THIS INFORMATION TO THE OPERATOR OF THE EQUIPMENT. FOR FURTHER SAFETY INFORMATION REGARDING THIS EQUIPMENT, SEE THE GENERAL EQUIPMENT SAFETY BOOKLET (77-5300).





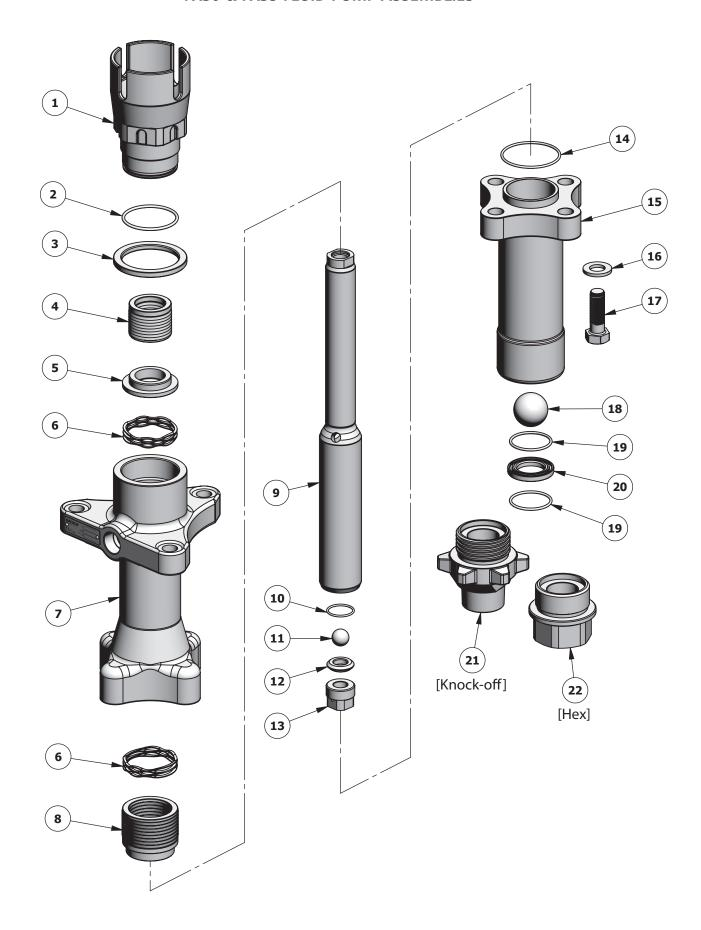


KNOCK-OFF INLET OPTION

HEX INLET OPTION

TROUBLESHOOTING

SYMPTOM	POSSIBLE CAUSE	REMEDY	
Material in solvent cup	Worn or dirty upper packings.	Replace or clean upper packings as necessary.	
Pump does not stop on the down stroke	Worn or dirty lower ball check.	Replace or clean the parts as necessary.	
B de	Worn or dirty upper ball check.	Danilara an ela an tha manta an manana	
Pump does not stop on the up stroke	Worn or dirty lower packings.	Replace or clean the parts as necessary.	
	Blocked material siphon kit.	Replace or clean the siphon kit.	
Pump runs erratically	Blocked inlet filter or strainer	Replace or clean inlet filter or strainer.	
	Low material level.	Replace or refill material container.	



ITEM NO.	PART NO).	DESCRIPTION	QTY.
1	193295		PACKING NUT	1
2	162773		O-RING, Ø52MM	1
3	193298		PACKING SPACER	1
4	193313		FX35 UPPER PACKING ASSEMBLY (PTFE/UHMW)	1
4	193508		FX30 UPPER PACKING ASSEMBLY (PTFE/UHMW)	1
5	193299		PACKING LOADER	1
6	41-28038		PACKING SPRING	2
7	193326		UPPER HOUSING (CARBON STEEL)	1
_ ′	193285		UPPER HOUSING (STAINLESS STEEL)	1
0	193314		FX35 LOWER PACKING ASSEMBLY (PTFE/UHMW)	1
8	193504		FX30 LOWER PACKING ASSEMBLY (PTFE/UHMW)	1
	193287		FX35 PUMP ROD	1
9	193500		FX30 PUMP ROD	1
10	162770		O-RING, Ø27MM	1
11	171790		Ø3/4" BALL	1
12	193288		Ø3/4" BALL SEAT	1
13	193289		SEAT RETAINER	1
14	162772		O-RING, Ø62MM	1
15	193327		LOWER HOUSING (CARBON STEEL)	1
15	193286		LOWER HOUSING (STAINLESS STEEL)	1
16	165097	•	WASHER	4
17	165369	•	HEX HEAD CAP SCREW	4
18	191791		Ø1-1/2" BALL	1
19	162771		O-RING, Ø45MM	2
20	193290		Ø1-1/2" BALL SEAT ASSEMBLY	1
21	193334		FLUID INLET (KNOCK-OFF)	1
22	193468		FLUID INLET (HEX)	1

■ Parts are included in the following packing kits:

41-28287 for model: FX35PU 41-28289 for model: FX30PU

• Parts are included within the hardware kit: 41-28274

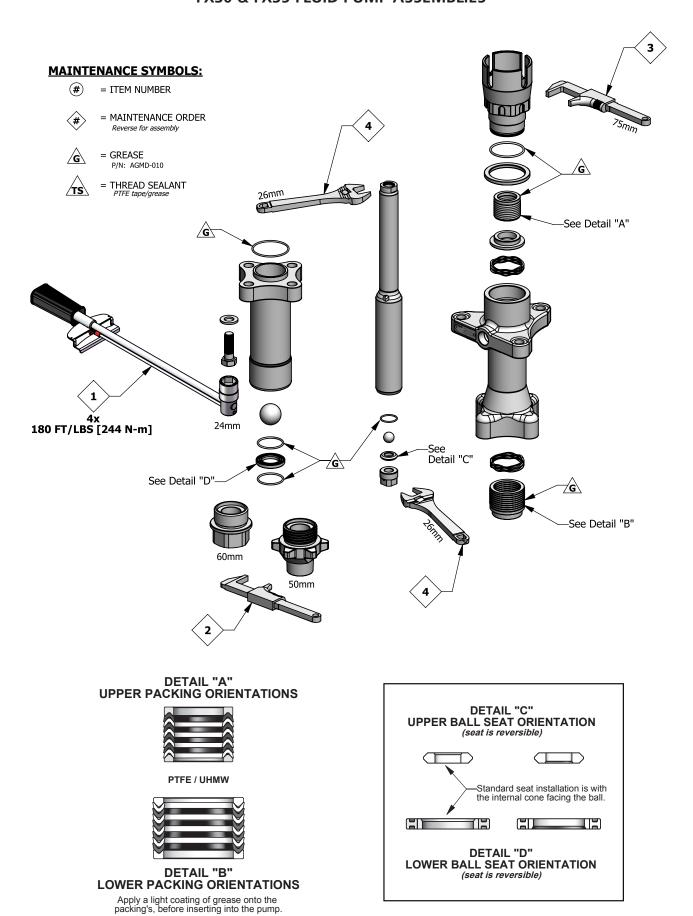
▲ Parts are available as multi-packs.

NOTE

See page 7 for additional kits and multi-packs.

Recommended grease: AGMD-010

Recommend packing lubricants: 0114-009433 for Solvent based materials 0114-014871 for Water based materials



FX35 AND FX30 REBUILD & SEAL & KITS

			FX35 REBUILD KIT	FX35 SEAL KIT	FX30 REBUILD KIT	FX30 SEAL KIT
			250661	250659	250665	250663
ITEM NO.	PART NO.	DESCRIPTION	PTFE/ UHMW	PTFE/ UHMW	PTFE/ UHMW	PTFE/ UHMW
2	162773	O-RING, Ø52MM	1	1	1	1
4	193313	FX35 UPPER PACKING ASSEMBLY (PTFE/UHMW)	1	1		
4	193508	FX30 UPPER PACKING ASSEMBLY (PTFE/UHMW)			1	1
8	193314	FX35 LOWER PACKING ASSEMBLY (PTFE/UHMW)	1	1		
0	193504	FX30 LOWER PACKING ASSEMBLY (PTFE/UHMW)			1	1
10	162770	O-RING, Ø27MM	1	1	1	1
11	171790	Ø3/4" BALL	1		1	
12	193288	Ø3/4" BALL SEAT	1		1	
14	162772	O-RING, Ø62MM	1	1	1	1
18	191791	Ø1-1/2" BALL	1		1	
19	162771	O-RING, Ø45MM	2	2	2	2
20	193290	Ø1-1/2" BALL SEAT ASSEMBLY	1		1	

BALL & SEAT KITS

			250692	250693
ITEM NO.	PART NO.	DESCRIPTION	UPPER	LOWER
11	171790	Ø3/4" BALL	1	
12	193288	Ø3/4" BALL SEAT	1	
18	191791	Ø1-1/2" BALL		1
20	193290	Ø1-1/2" BALL SEAT ASSEMBLY		1

MULTI-PACK KITS

ITEM NO.	PART NO.	DESCRIPTION	PACK QTY.
2	162773-K4	O-RING, Ø52MM	4
4	193304-K8	FX35 UPPER PACKING, PTFE	8
	192937-K8	FX35 UPPER PACKING, UHMWPE	8
	193517-K8	FX30 UPPER PACKING, PTFE	8
	193518-K8	FX30 UPPER PACKING, UHMWPE	8
8	193306-K8	FX35 LOWER PACKING, PTFE	8
	192929-K8	FX35 LOWER PACKING, UHMWPE	8
	193512-K8	FX30 LOWER PACKING, PTFE	8
	193513-K8	FX30 LOWER PACKING, UHMWPE	8
10	162770-K4	O-RING, Ø27MM	4
11	171790-K3	Ø3/4" BALL	3
14	162772-K5	O-RING, Ø62MM	5
18	191791-K3	Ø1-1/2" BALL	3
19	162771-K8	O-RING, Ø45MM	8

WARRANTY POLICY

Binks products are covered by Carlisle Fluid Technologies one year materials and workmanship limited warranty. The use of any parts or accessories, from a source other than Carlisle Fluid Technologies, will void all warranties. For specific warranty information please contact the closest Carlisle Fluid Technologies location listed below.

Carlisle Fluid Technologies reserves the right to modify equipment specifications without prior notice. DeVilbiss®, Ransburg®, ms®, BGK®, and Binks® are registered trademarks of Carlisle Fluid Technologies, Inc.

©2018 Carlisle Fluid Technologies, Inc. All rights reserved.

Binks is part of Carlisle Fluid Technologies, a global leader in innovative finishing technologies. For technical assistance or to locate an authorized distributor, contact one of our international sales and customer support locations.

USA/Canada

info@carlisleft.com Tel: 1-888-992-4657 Fax: 1-888-246-5732

United Kingdom

info@carlisleft.eu Tel: +44 (0)1202 571 111 Fax: +44 (0)1202 573 488

China

mkt@carlisleft.com.cn Tel: +8621-3373 0108 Fax: +8621-3373 0308

Mexico

ventas@carlisleft.com.mx Tel: +52 55 5321 2300 Fax: +52 55 5310 4790

Japan

overseas-sales@carlisleft.co.jp

Tel: +81 45 785 6421 Fax: +81 45 785 6517

Germany

info@carlisleft.eu
Tel: +49 (0) 6074 403 1
Fax: +49 (0) 6074 403 281

Australia

sales@carlisleft.com.au Tel: +61 (0) 2 8525 7555 Fax: +61 (0) 2 8525 7575

For the latest information about our products, visit www.carlisleft.com.

